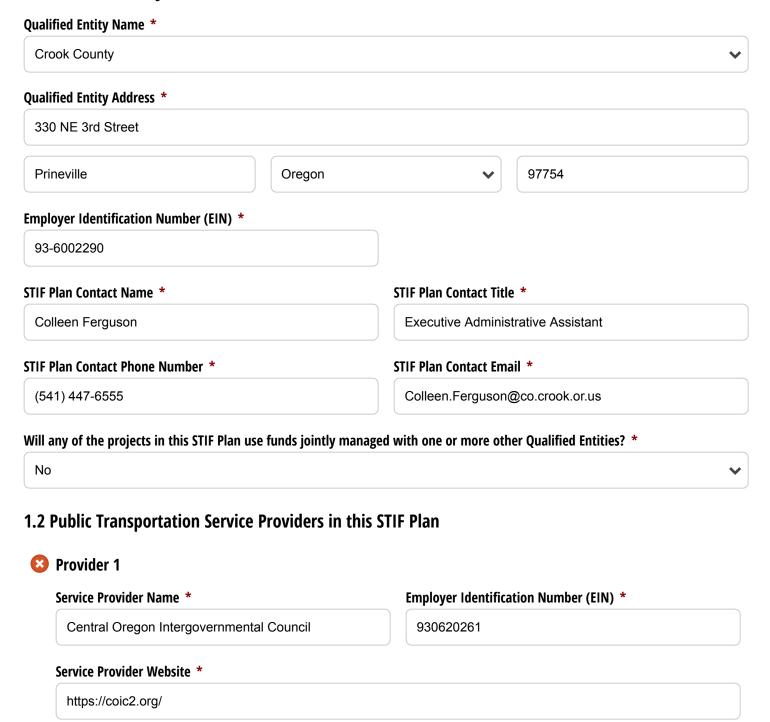
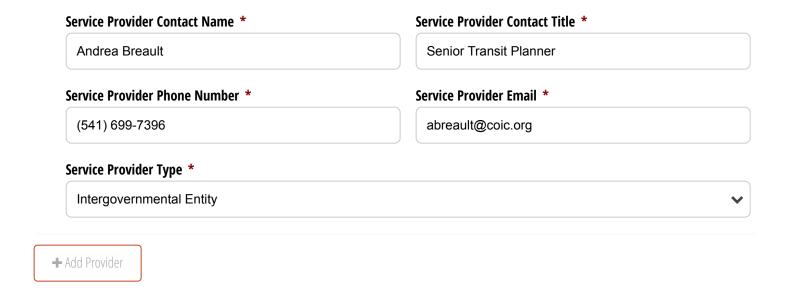


STIF Plan Template

1. Qualified Entity





2. Advisory Committees

2.1 Advisory Committee Website

Advisory Committee Web Address *

https://co.crook.or.us/Departments/Administration/StatewideTransportationImprovementFund/tabid/2704/Default.aspx

If this information is not available on a website, you may upload other documentation that demonstrates how Advisory Committee information was published.

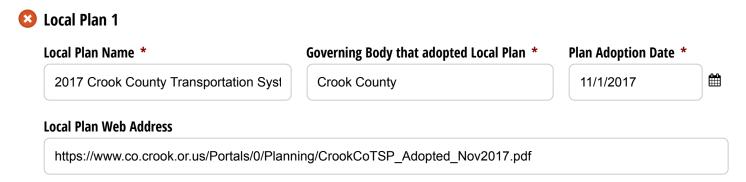


or drag files here.

Limit 100 MB

3. Local Plan Compliance

3.1 Existing Local Plans from which project(s) are derived.



Upload copy of Local Plan if it is not available on a website.





CrookCoTSP Adopted Nov2017.pdf 9.53 MB





Limit 100 MB

Local Plan 2

Local Plan Name *

Governing Body that adopted Local Plan *

Plan Adoption Date *

Central Oregon Coordinated Human Se

Crook County Commissioners

11/1/2018

#

Local Plan Web Address

https://newcoic.files.wordpress.com/2018/11/2018-11-06_central-or-coord-plan_final_signed.pdf

Upload copy of Local Plan if it is not available on a website.

Upload

or drag files here.



2018-11-06 central-or-coord-plan final signed.pdf 5.22 MB





Limit 100 MB

Local Plan 3

Local Plan Name *

Governing Body that adopted Local Plan *

Plan Adoption Date *

COIC 2013 Regional Transit Master Pla

Central Oregon Intergovernmental Cou

7/1/2013



Local Plan Web Address

https://coic2.org/transportation/rtmp/

Upload copy of Local Plan if it is not available on a website.

Upload

or drag files here.



<u>coic-rtmp-vol-iv-service-plan-7-2013 final.pdf</u> **4.22 MB**

<u>+</u>



Limit 100 MB

3.2 Local Plan requirements

•
I agree all Local Plans are consistent with the STIF requirements specified in OAR 732-040-0005(18) *
○ Yes
○ No, one or more Local Plans are not yet consistent with STIF rule requirements.
4. Accountability
You may insert a web address in place of a description or document upload, as long as the information is sufficient enough to warrant approval of the STIF Plan and comply with STIF Rule.
4.1 Accountability methods
→ By checking this box I affirm that all of the necessary policies and procedures are in place to ensure compliance with OAR 732, Divisions 40 and 42, and to achieve the goals and outcomes specified in this STIF Plan, including, but not limited to program and financial management, operations management, procurement, use and maintenance of equipment, records retention, compliance with state and federal laws, civil rights and compliance with ADA.
☑ By checking this box I affirm that all of the necessary policies and procedures are in place to ensure compliance of all Sub-Recipients with OAR 732, Divisions 40 and 42, and to achieve the goals and outcomes specified in this STIF Plan, address deficiences in Sub-Recipient performance, and to ensure the Qualified Entity can accomplish the applicable requirements of these rules, including but not limited to, audit and compliance requirements, accounting requirements, capital asset requirements and reporting requirements.
4.2 Sub-Allocation method
Describe the Qualified Entity's method for sub-allocating STIF Formula Fund moneys and the collaborative process used to work with Public Transportation Service Providers and other potential Sub-Recipients, as relevant, to develop the sub-allocation method.
Crook County, the Qualified Entity, is allocating STIF Formula Funds to Cascades East Transit, as they are the only Public Transportation Service Provider who has applied for 2019 - 2021 STIF biennium funds. With that said, any CET project scoring or ranking will be prioritized by serving the greatest number of individuals by service type.
Limit 1000 Characters

Upload Response



or drag files here.

Limit 100 MB

4.3 High Percentage of Low-Income Households

Explain how the STIF Plan defines and identifies communities with a high percentage of Low-Income Households. *

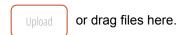
Crook County is an area determined to have a high percentage of low-income households when the percent of resident/household population demographics with income at or below 200 percent of the poverty level exceeds the percent of low-income population demographics in the State of Oregon by comparison. We utilized the American Fact



finder site and gathered information regarding the total population for Crook County which is 20,978 and of that 9,440 live below 200 percent level. 9,440/20,978 = 45% Low Income population.

Limit 1000 Characters

Upload Response



Limit 100 MB

Start Date: *

5. STIF Plan Period and Adoption

5.1 Period Covered By STIF Plan

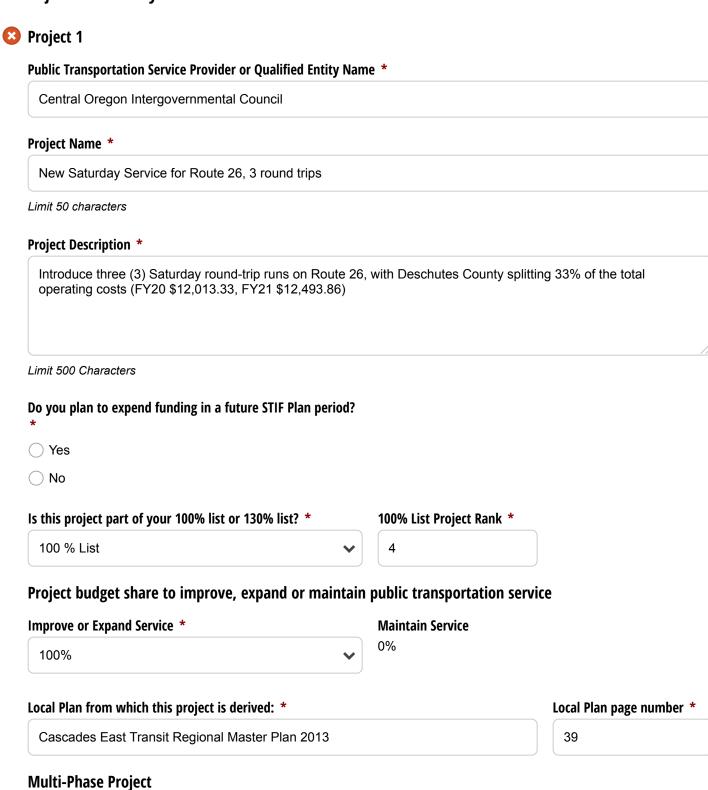
Provide start and end dates for projects proposed for funding in this STIF Plan. The earliest possible start date for the initial solicitation cycle is July 1, 2018. For this first funding cycle, providers are required to end the Plan period no later than June 30, 2021.

End Date: *

7/1/2018	m	6/30/2021	#		
		End date is set to 6/30/202	1. Do not adjust this date.		
5.2 STIF Plan Adoption	l				
STIF Plan Advisory Committe	e recommendation date *	STIF Plan Governing Body	adoption date *		
4/4/2019	m	4/17/2019	#		
Website where Governing Bo	ody adoption document is locate	d			
Upload Governing Body adop	otion document if website is una	vailable. *			
Upload or drag files he	ere.				
April 17 2019 Minutes a 29.52 KB	approving plan.docx			±	Ŵ
Limit 100 MB					
Did the Governing Body mod	lify the Advisory Committee's re	commended STIF Plan? *			
No					~

6. Projects

6.1 Project Detail Entry



6.1.1 Project Scope

No

Is your project part of a larger multi-phase project? *



Task Description

Introduce three (3) Saturday round-trip runs on Route 26, with Deschutes County splitting 33% of the total operating costs (FY20 \$12,013.33, FY21 \$12,493.86)

Limit 250 Characters

Category *

Operations 300-00 Operations

Specify the mode that this task will support.

○ Fixed Route ○ Demand Response

300.00 Operations Activity Type *

Operating Assistance 30.09

Operating Assistance Activity Detail *

- 30.09.01 Operating Assistance
- 44.26.14 Communications
- 11.7L.00 Mobility Management

6.1.2 Expenditure Estimates

Expenditures by Fund Source and Fiscal Year

Enter estimates of all expenditures for activities in this task denoting both fund source and fiscal year of expenditure.

	Fund Type *	2019	2020	2021	Total
8	STIF	\$0.00	\$24,026.67	\$24,987.74	\$49,014.41
8	Federal	\$0.00	\$0.00	\$0.00	\$0.00
8	Other State	\$0.00	\$0.00	\$0.00	\$0.00
8	Local	\$0.00	\$0.00	\$0.00	\$0.00
8	Other Funds	\$0.00	\$0.00	\$0.00	\$0.00
		\$0.00	\$24,026.67	\$24,987.74	\$49,014.41

♣ Add Fund Source

By checking this box, I confirm that this project task is only funded by STIF.

6.1.3 Outcome Measures

Minimum required measures for operations tasks

Revenue Miles *	Revenue Hours *	Rides *
2,426 210.00		1,827
lumber of people with acce	ess to transit (within ½ mile of transit sto	p for fixed route) *
9,346		
lumber of Low-Income Hoເ	useholds with access to transit (within ½	mile of transit stop for fixed route) *
5,327		
lumber of new shared stop	s with other transit providers (reducing f	ragmentation in transit services) *
0		
s this project supporting sto	udent transportation? *	
No	water transportation.	
Optional Outcome Measur	es es	
Outcome Measure 1		
All Project Types		
Other Measure:		
Number of Units:		
→ Add Outcome Measure		
2aa o attorne measure		
dd Task		

6.2 Allocation of STIF funds by project

STIF Criteria

- 1. Increased frequency of bus service to areas with a high percentage of Low-Income Households.
- 2. Expansion of bus routes and bus services to serve areas with a high percentage of Low-Income Households.

- 3. Fund the implementation of programs to reduce fares for public transportation in communities with a high percentage of Low-Income Households.
- 4. Procurement of low or no emission buses for use in areas with 200,000 or more.
- 5. The improvement in the frequency and reliability of service between communities inside and outside of the Qualified Entity's service area.
- 6. Coordination between Public Transportation Service Providers to reduce fragmentation in the provision of transportation services.
- 7. Implementation of programs to provide student transit service for students in grades 9-12.

 FY 2019 STIF Total
 FY 2020 STIF Total
 FY 2021 STIF Total

 \$0.00
 \$24,026.67
 \$24,987.74

Fund Allocation (Must not exceed 100% per criterion per fiscal year)

If some criteria don't apply, fill in with zeros. Do not add or remove additional criterion.

	Criterion	FY 2019 *	FY 2020 *	FY 2021 *
×	Criterion 1	0.0%	40.0%	40.0%
×	Criterion 2	0.0%	40.0%	40.0%
×	Criterion 3	0.0%	0.0%	0.0%
×	Criterion 4	0.0%	0.0%	0.0%
×	Criterion 5	0.0%	0.0%	0.0%
×	Criterion 6	0.0%	20.0%	20.0%
8	Criterion 7	0.0%	0.0%	0.0%
		0.0%	100.0%	100.0%



6.3 Oregon Public Transportation Plan Goals

Select at least one goal.

Select the OPTP goals that apply to your STIF Plan Projects. *

- Goal 1 Mobility: Public Transportation User Experience -- People of all ages, abilities, and income levels move reliably and conveniently between destinations using an affordable, well-coordinated public transportation system. People in Oregon routinely use public transportation to meet their daily needs.
- Goal 2: Accessibility and Connectivity -- Riders experience user-friendly and convenient public transportation connections to and between services and travel modes in urban, suburban, rural, regional, and interstate areas.

✓	Goal 3: Community Livability and Economic Vitality Public transportation promotes community livability and economic vitality by efficiently and effectively moving people of all ages to and from homes, jobs, businesses, schools and colleges, and other destinations in urban, suburban, and rural areas.
✓	Goal 4: Equity Public transportation provides affordable, safe, efficient, and equitable transportation to jobs, services, and key destinations, improving quality of life for all Oregonians.
✓	Goal 5: Health Public transportation fosters improved health of Oregonians by promoting clean air, enhancing connections between people, enabling access to services such as health care and goods such as groceries, and by giving people opportunities to integrate physical activity into everyday life through walking and bicycling to and from public transportation.
✓	Goal 6: Safety and Security Public transportation trips are safe; riders feel safe and secure during their travel. Public transportation contributes to the resilience of Oregon communities.
✓	Goal 7: Environmental Sustainability Public transportation contributes to a healthy environment and climate by moving more people with efficient, low-emission vehicles, reducing greenhouse gases and other pollutants.
	Goal 8: Land Use Public transportation is a tool that supports Oregon's state and local land use goals and policies. Agencies collaborate to ensure public transportation helps shape great Oregon communities providing efficient and effective travel options in urban, suburban, and rural areas.
	Goal 9: Funding and Strategic Investment Strategic investment in public transportation supports the overall transportation system, the economy, and Oregonians' quality of life. Sustainable and reliable funding enables public transportation services and infrastructure to meet public needs.
✓	Goal 10: Communication, Collaboration, and Coordination Public and private transportation providers and all levels of government within the state and across state boundaries work collaboratively and foster partnerships that make public transportation seamless regardless of jurisdiction.
Goa	al 1 Policies - Select all that apply. *
✓	Policy 1.1: Provide consistent and reliable public transportation services that people can count on to meet their travel needs.
✓	Policy 1.2: Provide customers access to clear, accurate information about public transportation services through multiple sources and media.
	Policy 1.3: Enact fare policies that reflect the needs of the community served; ensure that public transportation fares are understandable and easy to pay.
✓	Policy 1.4: Coordinate and enhance mobility management services and strategies to better coordinate services to enable riders and potential riders to use public transportation.
✓	Policy 1.5: Advance efficient mobility and reduce traffic congestion by enabling and promoting reliable, efficient service on corridors identified as public transportation priority corridors.
✓	Policy 1.6: Work proactively with state and local planning bodies to support local and regional public transportation plans and goals throughout the state.
Goa	al 2 Policies - Select all that apply. *

- ✓ Policy 2.1: Enhance existing and identify new public transportation connections and services.
- ✓ Policy 2.2: Improve access to and ease of use for public transportation by connecting routes and services, including linking stops and stations to bicycle and pedestrian facilities.

Y	Policy 2.3: Provide coordinated, seamless regional and intercity bus and rail public transportation services to enable trips for commuting and recreation, and assist rural residents to access services in larger communities.
	Policy 2.4: Encourage employers, educational institutions, and others to provide opportunities for employees' and clients' use of public transportation, carpool, vanpool, shuttles, and other shared rides.
Goa	al 3 Policies - Select all that apply. *
~	Policy 3.1: Enhance access to education and employment via public transportation.
~	Policy 3.2: Promote and support use of public transportation for tourism and special events in Oregon.
✓	Policy 3.3: Promote the use of public transportation to foster greater community livability.
Goa	al 4 Policies - Select all that apply. *
~	Policy 4.1: Engage populations recognized as transportation disadvantaged in public transportation service decision making.
✓	Policy 4.2: Understand and communicate how disparities, barriers, and needs affect the ability of people to access and use public transportation, especially those who are transportation disadvantaged.
~	Policy 4.3: Identify disparities, barriers, and needs that impact people's ability to access and use public transportation.
✓	Policy 4.4: Address the disparities, barriers, and needs that impact people's ability to access and use public transportation.
~	Policy 4.5: Integrate equity criteria into funding decisions.
Goa	al 5 Policies - Select all that apply. *
✓	Policy 5.1: Provide access to healthy lifestyle options by supporting the ability of people to reach goods and services such as groceries, recreation, health care, and social opportunities via public transportation.
~	Policy 5.2: Integrate health considerations into public transportation planning and decision making at the local, regional, and state level.
✓	regional, and state level.
Goa	regional, and state level. Policy 5.3: Connect public transportation riders to health and social services.
Goa	regional, and state level. Policy 5.3: Connect public transportation riders to health and social services. al 6 Policies - Select all that apply. * Policy 6.1: Plan for, design, and locate transit stops and stations to support safe facilities, including providing safe
Goa	regional, and state level. Policy 5.3: Connect public transportation riders to health and social services. al 6 Policies - Select all that apply. * Policy 6.1: Plan for, design, and locate transit stops and stations to support safe facilities, including providing safe street crossings. Policy 6.2: Provide for passenger and operator security on public transportation vehicles and at stops and stations through investments in facility design, amenities, appropriate security systems and personnel, and
Goa	regional, and state level. Policy 5.3: Connect public transportation riders to health and social services. al 6 Policies - Select all that apply. * Policy 6.1: Plan for, design, and locate transit stops and stations to support safe facilities, including providing safe street crossings. Policy 6.2: Provide for passenger and operator security on public transportation vehicles and at stops and stations through investments in facility design, amenities, appropriate security systems and personnel, and coordination with law enforcement staff.
Goa	regional, and state level. Policy 5.3: Connect public transportation riders to health and social services. al 6 Policies - Select all that apply. * Policy 6.1: Plan for, design, and locate transit stops and stations to support safe facilities, including providing safe street crossings. Policy 6.2: Provide for passenger and operator security on public transportation vehicles and at stops and stations through investments in facility design, amenities, appropriate security systems and personnel, and coordination with law enforcement staff. Policy 6.3: Enhance the safety of public transportation through personnel training and education programs. Policy 6.4: Promote public transportation as a safe travel option through public outreach campaigns and rider

Goal 7 Policies - Select all that apply. *		
Policy 7.1: Support public transport emissions, as emphasized in state	tation investments as a key approach to policy.	reducing greenhouse gas (GHG)
Policy 7.2: Transition to low- or zer compressed natural gas, and other	ro-emission vehicle technologies, includ r fuel and propulsion technologies.	ing all electric, hybrid, biofuels,
Policy 7.3: Identify and implement	sustainable transit system operations p	olicies and practices
Goal 10 Policies - Select all that apply. *	•	
Policy 10.1: Coordinate communic public transportation services.	ation and marketing to promote knowled	dge and understanding of available
Policy 10.2: Collaborate and share agencies.	e costs for resources, supplies, and serv	ices that can be used by multiple
Policy 10.3: Identify and advance	opportunities to share data resources ar	nd collection methods.
	us agencies, jurisdictions, and transporte and easy to use and helps meet state,	• • • • • • • • • • • • • • • • • • • •
is integrated as a component of the	encies, jurisdictions, and providers to e e broader multimodal transportation sys build upon efforts to coordinate public t	tem in Oregon. Provide leadership for
6.4 Project Summary		
Project Name New Saturday Service for Route 26, 3	round trips	
STIF Project Grand Total \$49,014.41		
FY 2019 STIF Project Total \$0.00	FY 2020 STIF Project Total \$24,026.67	FY 2021 STIF Project Total \$24,987.74
FY 2019 percent of STIF Funds supporting student transportation	FY 2020 percent of STIF Funds supporting student transportation 0.00%	FY 2021 percent of STIF Funds supporting student transportation 0.00%
Project 2		
Public Transportation Service Provider o	r Qualified Entity Name *	
Central Oregon Intergovernmental C	Council	
Project Name *		
Route 26 Additional Evening Weekd	ay Run	

Project Description *			
Add one additional mid-day weekday run on Route (FY20 \$18,020.00, FY21 \$18,740.80).	e 26, wi	ith 50% of operating costs spl	lit with Deschutes County
Limit 500 Characters			
Do you plan to expend funding in a future STIF Plan po	eriod?		
Yes			
○ No			
Is this project part of your 100% list or 130% list? *		100% List Project Rank *	
100 % List	•	3	
Project budget share to improve, expand or ma	aintain	public transportation serv	rice
Improve or Expand Service *		Maintain Service	
100%	~	0%	
Local Plan from which this project is derived: *			Local Plan page number *
Cascades East Transit Regional Master Plan 2013	3		39
Multi-Phase Project			
Is your project part of a larger multi-phase project? *			
No	~		
6.1.1 Project Scope			
◯ Task 1			
Task Description			
Add one additional mid-day weekday run on County (FY20 \$18,020.00, FY21 \$18,740.80		26, with 50% of operating cos	sts split with Deschutes
Limit 250 Characters			
Category *			
Operations 300-00 Operations			~

•	fy the mode that this tas	sk will support. nd Response			
	00 Operations Activity Ty Operating Assistance 30				
Oper	ating Assistance Activity	Detail *			
	0.09.01 Operating Assi	stance			
	4.26.14 Communication				
\bigcirc 1	1.7L.00 Mobility Manag	ement			
6.1.2	Expenditure Estimates				
Expe	nditures by Fund Source	e and Fiscal Year			
Ente	r estimates of all expenditu	ıres for activities in this	task denoting both fund	source and fiscal year of e	xpenditure.
	Fund Type *	2019	2020	2021	Total
8	STIF	\$0.00	\$18,020.00	\$18,740.80	\$36,760.80
8	Federal	\$0.00	\$0.00	\$0.00	\$0.00
×	Other State	\$0.00	\$0.00	\$0.00	\$0.00
×	Local	\$0.00	\$0.00	\$0.00	\$0.00
×	Other Funds	\$0.00	\$0.00	\$0.00	\$0.00
		\$0.00	\$18,020.00	\$18,740.80	\$36,760.80
	♣ Add Fund Source				
	* Nad Fand Source				
✓ E	By checking this box, I c	onfirm that this proje	ct task is only funded b	y STIF.	
6.1.3	Outcome Measures				
Mini	mum required measure	s for operations task	s		
Reve	nue Miles *	Revenue H	ours *	Rides *	
3,4	166	340.00		2,958	
Num	ber of people with acces	s to transit (within ½	mile of transit stop for	fixed route) *	
9,3	346				
				of transit ston for fixed r	

5,327

Number of new shared stops with other	er transit providers (reducing fragmentation in transi	t services) *
0		
Is this project supporting student trans	sportation? *	
Yes	•	
Choose at least one		
Operations *		
Number of students in grades 9-1	2 with free or reduced fare transit pass	
Number of students in grades 9-1	2 attending a school served by transit	
Number of rides provided to stude	ents in grades 9-12	
Other		
Number of rides provided to students i	in grades 9-12 *	
591		
Optional Outcome Measures Outcome Measure 1 All Project Types		
Other Measure:		
Number of Units:		
+ Add Outcome Measure		
Add Task		

6.2 Allocation of STIF funds by project

STIF Criteria

- 1. Increased frequency of bus service to areas with a high percentage of Low-Income Households.
- 2. Expansion of bus routes and bus services to serve areas with a high percentage of Low-Income Households.

- 3. Fund the implementation of programs to reduce fares for public transportation in communities with a high percentage of Low-Income Households.
- 4. Procurement of low or no emission buses for use in areas with 200,000 or more.
- 5. The improvement in the frequency and reliability of service between communities inside and outside of the Qualified Entity's service area.
- 6. Coordination between Public Transportation Service Providers to reduce fragmentation in the provision of transportation services.
- 7. Implementation of programs to provide student transit service for students in grades 9-12.

 FY 2019 STIF Total
 FY 2020 STIF Total
 FY 2021 STIF Total

 \$0.00
 \$18,020.00
 \$18,740.80

Fund Allocation (Must not exceed 100% per criterion per fiscal year)

If some criteria don't apply, fill in with zeros. Do not add or remove additional criterion.

	Criterion	FY 2019 *	FY 2020 *	FY 2021 *
×	Criterion 1	0.0%	60.0%	60.0%
8	Criterion 2	0.0%	20.0%	20.0%
8	Criterion 3	0.0%	0.0%	0.0%
8	Criterion 4	0.0%	0.0%	0.0%
×	Criterion 5	0.0%	0.0%	0.0%
8	Criterion 6	0.0%	0.0%	0.0%
8	Criterion 7	0.0%	20.0%	20.0%
		0.0%	100.0%	100.0%



6.3 Oregon Public Transportation Plan Goals

Select at least one goal.

Select the OPTP goals that apply to your STIF Plan Projects. *

- Goal 1 Mobility: Public Transportation User Experience -- People of all ages, abilities, and income levels move reliably and conveniently between destinations using an affordable, well-coordinated public transportation system. People in Oregon routinely use public transportation to meet their daily needs.
- Goal 2: Accessibility and Connectivity -- Riders experience user-friendly and convenient public transportation connections to and between services and travel modes in urban, suburban, rural, regional, and interstate areas.

✓	Goal 3: Community Livability and Economic Vitality Public transportation promotes community livability and economic vitality by efficiently and effectively moving people of all ages to and from homes, jobs, businesses, schools and colleges, and other destinations in urban, suburban, and rural areas.
✓	Goal 4: Equity Public transportation provides affordable, safe, efficient, and equitable transportation to jobs, services, and key destinations, improving quality of life for all Oregonians.
✓	Goal 5: Health Public transportation fosters improved health of Oregonians by promoting clean air, enhancing connections between people, enabling access to services such as health care and goods such as groceries, and by giving people opportunities to integrate physical activity into everyday life through walking and bicycling to and from public transportation.
✓	Goal 6: Safety and Security Public transportation trips are safe; riders feel safe and secure during their travel. Public transportation contributes to the resilience of Oregon communities.
✓	Goal 7: Environmental Sustainability Public transportation contributes to a healthy environment and climate by moving more people with efficient, low-emission vehicles, reducing greenhouse gases and other pollutants.
	Goal 8: Land Use Public transportation is a tool that supports Oregon's state and local land use goals and policies. Agencies collaborate to ensure public transportation helps shape great Oregon communities providing efficient and effective travel options in urban, suburban, and rural areas.
✓	Goal 9: Funding and Strategic Investment Strategic investment in public transportation supports the overall transportation system, the economy, and Oregonians' quality of life. Sustainable and reliable funding enables public transportation services and infrastructure to meet public needs.
	Goal 10: Communication, Collaboration, and Coordination Public and private transportation providers and all levels of government within the state and across state boundaries work collaboratively and foster partnerships that make public transportation seamless regardless of jurisdiction.
Goa	al 1 Policies - Select all that apply. *
✓	Policy 1.1: Provide consistent and reliable public transportation services that people can count on to meet their travel needs.
✓	Policy 1.2: Provide customers access to clear, accurate information about public transportation services through multiple sources and media.
	Policy 1.3: Enact fare policies that reflect the needs of the community served; ensure that public transportation fares are understandable and easy to pay.
✓	Policy 1.4: Coordinate and enhance mobility management services and strategies to better coordinate services to enable riders and potential riders to use public transportation.
✓	Policy 1.5: Advance efficient mobility and reduce traffic congestion by enabling and promoting reliable, efficient service on corridors identified as public transportation priority corridors.
✓	Policy 1.6: Work proactively with state and local planning bodies to support local and regional public transportation plans and goals throughout the state.
Goa	al 2 Policies - Select all that apply. *

- ✓ Policy 2.1: Enhance existing and identify new public transportation connections and services.
- Policy 2.2: Improve access to and ease of use for public transportation by connecting routes and services, including linking stops and stations to bicycle and pedestrian facilities.

Policy 2.3: Provide coordinated, seamless regional and intercity bus and rail public transportation services to enable trips for commuting and recreation, and assist rural residents to access services in larger communities.
Policy 2.4: Encourage employers, educational institutions, and others to provide opportunities for employees' and clients' use of public transportation, carpool, vanpool, shuttles, and other shared rides.
Goal 3 Policies - Select all that apply. *
Policy 3.1: Enhance access to education and employment via public transportation.
Policy 3.2: Promote and support use of public transportation for tourism and special events in Oregon.
Policy 3.3: Promote the use of public transportation to foster greater community livability.
Goal 4 Policies - Select all that apply. *
→ Policy 4.1: Engage populations recognized as transportation disadvantaged in public transportation service decision making.
Policy 4.2: Understand and communicate how disparities, barriers, and needs affect the ability of people to access and use public transportation, especially those who are transportation disadvantaged.
Policy 4.3: Identify disparities, barriers, and needs that impact people's ability to access and use public transportation.
Policy 4.4: Address the disparities, barriers, and needs that impact people's ability to access and use public transportation.
Policy 4.5: Integrate equity criteria into funding decisions.
Goal 5 Policies - Select all that apply. *
Policy 5.1: Provide access to healthy lifestyle options by supporting the ability of people to reach goods and services such as groceries, recreation, health care, and social opportunities via public transportation.
Policy 5.2: Integrate health considerations into public transportation planning and decision making at the local, regional, and state level.
Policy 5.3: Connect public transportation riders to health and social services.
Goal 6 Policies - Select all that apply. *
Policy 6.1: Plan for, design, and locate transit stops and stations to support safe facilities, including providing safe street crossings.
Policy 6.2: Provide for passenger and operator security on public transportation vehicles and at stops and stations through investments in facility design, amenities, appropriate security systems and personnel, and coordination with law enforcement staff.
Policy 6.3: Enhance the safety of public transportation through personnel training and education programs.
Policy 6.4: Promote public transportation as a safe travel option through public outreach campaigns and rider education programs.
Policy 6.5: Incorporate innovations, such as new technologies and strategies, to increase public transportation safety and security.
Policy 6.6: Integrate public transportation agencies and personnel into emergency response and recovery

Goal 7 Policies - Select all that apply. * Policy 7.1: Support public transportation investments as a key approach to reducing greenhouse gas (GHG) emissions, as emphasized in state policy. Policy 7.2: Transition to low- or zero-emission vehicle technologies, including all electric, hybrid, biofuels, compressed natural gas, and other fuel and propulsion technologies. Policy 7.3: Identify and implement sustainable transit system operations policies and practices Goal 9 Policies - Select all that apply. * Policy 9.1: Invest strategically in maintenance, planning, transit service, and capital improvements to preserve and enhance public transportation. Policy 9.2: Foster creative investments and partnerships among public agencies and private organizations to improve the efficiency and effectiveness of public transportation services. Policy 9.3: Pursue stable and consistent funding for public transportation operations and capital investments that maintain services and address identified needs. 6.4 Project Summary **Project Name** Route 26 Additional Evening Weekday Run STIF Project Grand Total \$36,760.80 FY 2019 STIF Project Total FY 2020 STIF Project Total FY 2021 STIF Project Total \$0.00 \$18,020.00 \$18,740.80 FY 2019 percent of STIF Funds FY 2020 percent of STIF Funds FY 2021 percent of STIF Funds supporting student transportation supporting student transportation supporting student transportation 20.00% 20.00% Public Transportation Service Provider or Qualified Entity Name * Central Oregon Intergovernmental Council

🛂 Project 3

Project Name *

Purchase Vehicle for RT 26 Expansion

Limit 50 characters

Project Description *

Purchase a vehicle or vehicle match funds in collaboration with Deschutes County (FY20 \$87,500). This vehicle will provide more frequent service to Redmond, added stops to the Redmond airport and Redmond COCC, and a oneseat trip to Bend.

Do you plan to expend funding in a future STIF Plan peri *	iod?	
Yes		
○ No		
s this project part of your 100% list or 130% list? *	100% List Project Rank *	
100 % List	▼ 5	
Project budget share to improve, expand or main	ntain public transportation se	rvice
mprove or Expand Service *	Maintain Service	
100%	0%	
Local Plan from which this project is derived: *		Local Plan page number *
2013 Regional Master Plan		39
Task 1 Task Description Purchase a vehicle or vehicle match funds in a vehicle will provide more frequent service to R COCC, and a one-seat trip to Bend.		
Limit 250 Characters		
Category *		
Capital 111-00 Bus Rolling Stock		~
111-00 Bus Rolling Stock Activity Type *		
Engineering & Design - Capital Bus 11.11		
Buy Replacements - Capital Bus 11.12		
Buy Expansion - Capital Bus 11.13		
Rehab / Rebuild Capital Bus 11.14		

○ Mid Life Rebuild 11.15	
Clease - Replacement - Capital Bus 11.16	
○ Vehicle Overhaul - Up to 20% Vehic Maint 11.17	
Cease Expansion - Capital Bus 11.18	
Buy Expansion - Capital Bus 11.13 Activity Detail *	
11.13.01 Bus STD 40 FT	11.13.02 Bus STD 35 FT
11.13.03 Bus 30 FT	○ 11.13.04 Bus < 30 FT
11.13.06 Bus Articulated	11.13.07 Bus Commuter / Suburban
11.13.08 Bus Intercity	11.13.09 Bus Trolley STD
11.13.10 Bus Trolley Artic.	11.13.11 Bus Double Deck
11.13.12 Bus Used	11.13.14 Bus Dual Mode
11.13.15 Vans	11.13.16 Sedan / Station Wagon

Buy Expansion - Capital Bus 11.13

11.13.02 Bus STD 35 FT Vehicle Information

	Quantity *	Make *	Model *	Length *	Total Seats *	Total ADA Stations *	Fuel Type *
×	1	Champion	Defender	38	35	2	Diesel
	+ Add Item						

6.1.2 Expenditure Estimates

Expenditures by Fund Source and Fiscal Year

Enter estimates of all expenditures for activities in this task denoting both fund source and fiscal year of expenditure.

	Fund Type *	2019	2020	2021	Total
×	STIF	\$0.00	\$87,500.00	\$0.00	\$87,500.00
×	Federal	\$0.00	\$0.00	\$0.00	\$0.00
×	Other State	\$0.00	\$0.00	\$0.00	\$0.00
×	Local	\$0.00	\$0.00	\$0.00	\$0.00
×	Other Funds	\$0.00	\$0.00	\$0.00	\$0.00
		\$0.00	\$87,500.00	\$0.00	\$87,500.00

6.1.3 Outcome Measures
Optional Outcome Measures
Outcome Measure 1
All Project Types
Other Measure:
Number of Units:
♣ Add Outcome Measure
+ Add Task

6.2 Allocation of STIF funds by project

STIF Criteria

- 1. Increased frequency of bus service to areas with a high percentage of Low-Income Households.
- 2. Expansion of bus routes and bus services to serve areas with a high percentage of Low-Income Households.
- 3. Fund the implementation of programs to reduce fares for public transportation in communities with a high percentage of Low-Income Households.
- 4. Procurement of low or no emission buses for use in areas with 200,000 or more.
- 5. The improvement in the frequency and reliability of service between communities inside and outside of the Qualified Entity's service area.
- 6. Coordination between Public Transportation Service Providers to reduce fragmentation in the provision of transportation services.
- 7. Implementation of programs to provide student transit service for students in grades 9-12.

 FY 2019 STIF Total
 FY 2020 STIF Total
 FY 2021 STIF Total

 \$0.00
 \$87,500.00
 \$0.00

Fund Allocation (Must not exceed 100% per criterion per fiscal year)

If some criteria don't apply, fill in with zeros. Do not add or remove additional criterion.

Criterion FY 2019 * FY 2020 * FY 2021 *

8	Criterion 1	0.0%	40.0%	0.0%
8	Criterion 2	0.0%	40.0%	0.0%
8	Criterion 3	0.0%	0.0%	0.0%
8	Criterion 4	0.0%	0.0%	0.0%
8	Criterion 5	0.0%	0.0%	0.0%
8	Criterion 6	0.0%	20.0%	0.0%
8	Criterion 7	0.0%	0.0%	0.0%
		0.0%	100.0%	0.0%

♣ Add#

6.3 Oregon Public Transportation Plan Goals

Select at least one goal.

Select the OPTP goals that apply to your STIF Plan Projects. *

- Goal 1 Mobility: Public Transportation User Experience -- People of all ages, abilities, and income levels move reliably and conveniently between destinations using an affordable, well-coordinated public transportation system. People in Oregon routinely use public transportation to meet their daily needs.
- Goal 2: Accessibility and Connectivity -- Riders experience user-friendly and convenient public transportation connections to and between services and travel modes in urban, suburban, rural, regional, and interstate areas.
- Goal 3: Community Livability and Economic Vitality -- Public transportation promotes community livability and economic vitality by efficiently and effectively moving people of all ages to and from homes, jobs, businesses, schools and colleges, and other destinations in urban, suburban, and rural areas.
- Goal 4: Equity -- Public transportation provides affordable, safe, efficient, and equitable transportation to jobs, services, and key destinations, improving quality of life for all Oregonians.
- Goal 5: Health -- Public transportation fosters improved health of Oregonians by promoting clean air, enhancing connections between people, enabling access to services such as health care and goods such as groceries, and by giving people opportunities to integrate physical activity into everyday life through walking and bicycling to and from public transportation.
- Goal 6: Safety and Security -- Public transportation trips are safe; riders feel safe and secure during their travel. Public transportation contributes to the resilience of Oregon communities.
- Goal 7: Environmental Sustainability -- Public transportation contributes to a healthy environment and climate by moving more people with efficient, low-emission vehicles, reducing greenhouse gases and other pollutants.
- Goal 8: Land Use -- Public transportation is a tool that supports Oregon's state and local land use goals and policies. Agencies collaborate to ensure public transportation helps shape great Oregon communities providing efficient and effective travel options in urban, suburban, and rural areas.

✓	Goal 9: Funding and Strategic Investment Strategic investment in public transportation supports the overall transportation system, the economy, and Oregonians' quality of life. Sustainable and reliable funding enables public transportation services and infrastructure to meet public needs.
	Goal 10: Communication, Collaboration, and Coordination Public and private transportation providers and all levels of government within the state and across state boundaries work collaboratively and foster partnerships that make public transportation seamless regardless of jurisdiction.
Go	al 1 Policies - Select all that apply. *
✓	Policy 1.1: Provide consistent and reliable public transportation services that people can count on to meet their travel needs.
✓	Policy 1.2: Provide customers access to clear, accurate information about public transportation services through multiple sources and media.
	Policy 1.3: Enact fare policies that reflect the needs of the community served; ensure that public transportation fares are understandable and easy to pay.
✓	Policy 1.4: Coordinate and enhance mobility management services and strategies to better coordinate services to enable riders and potential riders to use public transportation.
✓	Policy 1.5: Advance efficient mobility and reduce traffic congestion by enabling and promoting reliable, efficient service on corridors identified as public transportation priority corridors.
✓	Policy 1.6: Work proactively with state and local planning bodies to support local and regional public transportation plans and goals throughout the state.
Go	al 2 Policies - Select all that apply. *
~	Policy 2.1: Enhance existing and identify new public transportation connections and services.
✓	Policy 2.2: Improve access to and ease of use for public transportation by connecting routes and services, including linking stops and stations to bicycle and pedestrian facilities.
✓	Policy 2.3: Provide coordinated, seamless regional and intercity bus and rail public transportation services to enable trips for commuting and recreation, and assist rural residents to access services in larger communities.
	Policy 2.4: Encourage employers, educational institutions, and others to provide opportunities for employees' and clients' use of public transportation, carpool, vanpool, shuttles, and other shared rides.
Go	al 3 Policies - Select all that apply. *
~	Policy 3.1: Enhance access to education and employment via public transportation.
~	Policy 3.2: Promote and support use of public transportation for tourism and special events in Oregon.
~	Policy 3.3: Promote the use of public transportation to foster greater community livability.
Go	al 4 Policies - Select all that apply. *
✓	Policy 4.1: Engage populations recognized as transportation disadvantaged in public transportation service decision making.
✓	Policy 4.2: Understand and communicate how disparities, barriers, and needs affect the ability of people to access and use public transportation, especially those who are transportation disadvantaged.

Policy 4.3: Identify disparities, barriers, and needs that impact people's ability to access and use public

transportation.

Policy 4.4: Address the disparities, barriers, and needs that impact people's ability to access and use public transportation.
Policy 4.5: Integrate equity criteria into funding decisions.
Goal 5 Policies - Select all that apply. *
Policy 5.1: Provide access to healthy lifestyle options by supporting the ability of people to reach goods and services such as groceries, recreation, health care, and social opportunities via public transportation.
→ Policy 5.2: Integrate health considerations into public transportation planning and decision making at the local, regional, and state level.
Policy 5.3: Connect public transportation riders to health and social services.
Goal 6 Policies - Select all that apply. *
Policy 6.1: Plan for, design, and locate transit stops and stations to support safe facilities, including providing sa street crossings.
→ Policy 6.2: Provide for passenger and operator security on public transportation vehicles and at stops and stations through investments in facility design, amenities, appropriate security systems and personnel, and coordination with law enforcement staff.
Policy 6.3: Enhance the safety of public transportation through personnel training and education programs.
→ Policy 6.4: Promote public transportation as a safe travel option through public outreach campaigns and rider education programs.
Policy 6.5: Incorporate innovations, such as new technologies and strategies, to increase public transportation safety and security.
Policy 6.6: Integrate public transportation agencies and personnel into emergency response and recovery planning and training activities to support resilience during and after natural disasters and other emergencies.
Goal 7 Policies - Select all that apply. *
Policy 7.1: Support public transportation investments as a key approach to reducing greenhouse gas (GHG) emissions, as emphasized in state policy.
Policy 7.2: Transition to low- or zero-emission vehicle technologies, including all electric, hybrid, biofuels, compressed natural gas, and other fuel and propulsion technologies.
Policy 7.3: Identify and implement sustainable transit system operations policies and practices
Goal 9 Policies - Select all that apply. *
Policy 9.1: Invest strategically in maintenance, planning, transit service, and capital improvements to preserve and enhance public transportation.
→ Policy 9.2: Foster creative investments and partnerships among public agencies and private organizations to improve the efficiency and effectiveness of public transportation services.
Policy 9.3: Pursue stable and consistent funding for public transportation operations and capital investments that maintain services and address identified needs.

6.4 Project Summary

2013 Regional Master Plan

\$87,500.00		
FY 2019 STIF Project Total \$0.00	FY 2020 STIF Project Total \$87,500.00	FY 2021 STIF Project Total \$0.00
FY 2019 percent of STIF Funds supporting student transportation	FY 2020 percent of STIF Funds supporting student transportation 0.00%	FY 2021 percent of STIF Funds supporting student transportation
Project 4		
Public Transportation Service Provider	or Qualified Entity Name *	
Central Oregon Intergovernmenta	l Council	
Project Name *		
Add Two (2) round-trips to Bend (v	via Redmond)	
Limit EO abayastaya		
Limit 50 characters		
Project Description * In conjunction with Project 4, two a		Bend (via Redmond) will be added. This C (with Deschutes County paying 50% of
Project Description * In conjunction with Project 4, two a will also include new bus stops at		
Project Description * In conjunction with Project 4, two a will also include new bus stops at costs at \$37,481.60) Limit 500 Characters	Redmond airport and Redmond COC	
Project Description * In conjunction with Project 4, two a will also include new bus stops at costs at \$37,481.60)	Redmond airport and Redmond COC	
Project Description * In conjunction with Project 4, two a will also include new bus stops at costs at \$37,481.60) Limit 500 Characters Do you plan to expend funding in a function.	Redmond airport and Redmond COC	
Project Description * In conjunction with Project 4, two a will also include new bus stops at costs at \$37,481.60) Limit 500 Characters Do you plan to expend funding in a function of the company of the control of	Redmond airport and Redmond COCo	C (with Deschutes County paying 50% of
Project Description * In conjunction with Project 4, two a will also include new bus stops at costs at \$37,481.60) Limit 500 Characters Do you plan to expend funding in a function of the project of	Redmond airport and Redmond COCo	C (with Deschutes County paying 50% of
Project Description * In conjunction with Project 4, two a will also include new bus stops at costs at \$37,481.60) Limit 500 Characters Do you plan to expend funding in a function of the project part of your 100% list of 100 % List	reture STIF Plan period? or 130% list? * 100% List Pro	ject Rank *
Project Description * In conjunction with Project 4, two a will also include new bus stops at costs at \$37,481.60) Limit 500 Characters Do you plan to expend funding in a function of the project part of your 100% list of 100 % List	Redmond airport and Redmond COContacture STIF Plan period? or 130% list? * 100% List Pro	ject Rank * ortation service

39

Multi-Phase Project

Is your project part of a larger multi-phase project? *

No	~
----	---

6.1.1 Project Scope



Task Description

In conjunction with Project 4, two additional round-trips from Prineville to Bend (via Redmond) will be added. This will also include new bus stops at Redmond airport and Redmond COCC (with Deschutes County paying 50% of costs at \$37,481.60)

Limit 250 Characters

Category *

Operations 300-00 Operations

Fixed Route	Demand Response
-------------	-----------------

300.00 Operations Activity Type *

Operating Assistance 30.09

Operating Assistance Activity Detail *

- 30.09.01 Operating Assistance
- 44.26.14 Communications
- 11.7L.00 Mobility Management

6.1.2 Expenditure Estimates

Expenditures by Fund Source and Fiscal Year

Enter estimates of all expenditures for activities in this task denoting both fund source and fiscal year of expenditure.

	Fund Type *	2019	2020	2021	Total
8	STIF	\$0.00	\$0.00	\$37,481.60	\$37,481.60
(X)	Federal	\$0.00	\$0.00	\$0.00	\$0.00
(X)	Other State	\$0.00	\$0.00	\$0.00	\$0.00
×	Local	\$0.00	\$0.00	\$0.00	\$0.00
×		1		1	

Other Funds	\$0.00	\$0.00	\$0.00	\$0.00
Other Funds	\$0.00	\$0.00	\$37,481.60	\$37,481.60
♣ Add Fund Source				
✓ By checking this box,	I confirm that this proje	ct task is only funded b	y STIF.	
6.1.3 Outcome Measures				
Minimum required measu	res for operations task	s		
Revenue Miles *	Revenue H		Rides *	
5,100	340.00		2,958	
Number of people with acc	ess to transit (within ½	mile of transit stop for	fixed route) *	
4,949	-		·	
Number of Low-Income Ho	useholds with access to	transit (within ½ mile o	of transit stop for fixed	route) *
2,974	400000000000000000000000000000000000000		or transfer to the	
Number of new shared sto	ns with other transit nro	widers (reducing fragm	entation in transit convi	roc) *
0	ps with other transit pro	viueis (reducing magni	entation in transit servi	iesj
Is this project supporting st	tudent transportation?	k		
No		•		
Optional Outcome Measur	res			
Outcome Measure 1				
All Project Types				
Other Measure:				
Number of Units:				
	<u> </u>			
♣ Add Outcome Measure				



6.2 Allocation of STIF funds by project

STIF Criteria

- 1. Increased frequency of bus service to areas with a high percentage of Low-Income Households.
- 2. Expansion of bus routes and bus services to serve areas with a high percentage of Low-Income Households.
- 3. Fund the implementation of programs to reduce fares for public transportation in communities with a high percentage of Low-Income Households.
- 4. Procurement of low or no emission buses for use in areas with 200,000 or more.
- 5. The improvement in the frequency and reliability of service between communities inside and outside of the Qualified Entity's service area.
- 6. Coordination between Public Transportation Service Providers to reduce fragmentation in the provision of transportation services.
- 7. Implementation of programs to provide student transit service for students in grades 9-12.

 FY 2019 STIF Total
 FY 2020 STIF Total
 FY 2021 STIF Total

 \$0.00
 \$0.00
 \$37,481.60

Fund Allocation (Must not exceed 100% per criterion per fiscal year)

If some criteria don't apply, fill in with zeros. Do not add or remove additional criterion.

	Criterion	FY 2019 *	FY 2020 *	FY 2021 *
8	Criterion 1	0.0%	0.0%	50.0%
×	Criterion 2	0.0%	0.0%	50.0%
×	Criterion 3	0.0%	0.0%	0.0%
×	Criterion 4	0.0%	0.0%	0.0%
×	Criterion 5	0.0%	0.0%	0.0%
×	Criterion 6	0.0%	0.0%	0.0%
8	Criterion 7	0.0%	0.0%	0.0%
		0.0%	0.0%	100.0%



6.3 Oregon Public Transportation Plan Goals

Select at least one goal.

Sel	ect the OPTP goals that apply to your STIF Plan Projects. *
✓	Goal 1 Mobility: Public Transportation User Experience People of all ages, abilities, and income levels move reliably and conveniently between destinations using an affordable, well-coordinated public transportation system. People in Oregon routinely use public transportation to meet their daily needs.
✓	Goal 2: Accessibility and Connectivity Riders experience user-friendly and convenient public transportation connections to and between services and travel modes in urban, suburban, rural, regional, and interstate areas.
✓	Goal 3: Community Livability and Economic Vitality Public transportation promotes community livability and economic vitality by efficiently and effectively moving people of all ages to and from homes, jobs, businesses, schools and colleges, and other destinations in urban, suburban, and rural areas.
✓	Goal 4: Equity Public transportation provides affordable, safe, efficient, and equitable transportation to jobs, services, and key destinations, improving quality of life for all Oregonians.
•	Goal 5: Health Public transportation fosters improved health of Oregonians by promoting clean air, enhancing connections between people, enabling access to services such as health care and goods such as groceries, and by giving people opportunities to integrate physical activity into everyday life through walking and bicycling to and from public transportation.
✓	Goal 6: Safety and Security Public transportation trips are safe; riders feel safe and secure during their travel. Public transportation contributes to the resilience of Oregon communities.
✓	Goal 7: Environmental Sustainability Public transportation contributes to a healthy environment and climate by moving more people with efficient, low-emission vehicles, reducing greenhouse gases and other pollutants.
	Goal 8: Land Use Public transportation is a tool that supports Oregon's state and local land use goals and policies. Agencies collaborate to ensure public transportation helps shape great Oregon communities providing efficient and effective travel options in urban, suburban, and rural areas.
✓	Goal 9: Funding and Strategic Investment Strategic investment in public transportation supports the overall transportation system, the economy, and Oregonians' quality of life. Sustainable and reliable funding enables public transportation services and infrastructure to meet public needs.
	Goal 10: Communication, Collaboration, and Coordination Public and private transportation providers and all levels of government within the state and across state boundaries work collaboratively and foster partnerships that make public transportation seamless regardless of jurisdiction.
Goa	al 1 Policies - Select all that apply. *
✓	Policy 1.1: Provide consistent and reliable public transportation services that people can count on to meet their travel needs.
✓	Policy 1.2: Provide customers access to clear, accurate information about public transportation services through multiple sources and media.
	Policy 1.3: Enact fare policies that reflect the needs of the community served; ensure that public transportation fares are understandable and easy to pay.
	Policy 1.4: Coordinate and enhance mobility management services and strategies to better coordinate services to enable riders and potential riders to use public transportation.
✓	Policy 1.5: Advance efficient mobility and reduce traffic congestion by enabling and promoting reliable, efficient service on corridors identified as public transportation priority corridors.
	Policy 1.6: Work proactively with state and local planning bodies to support local and regional public

transportation plans and goals throughout the state.

Goal 2 Policies - Select all that apply. * Policy 2.1: Enhance existing and identify new public transportation connections and services. Policy 2.2: Improve access to and ease of use for public transportation by connecting routes and services, including linking stops and stations to bicycle and pedestrian facilities. Policy 2.3: Provide coordinated, seamless regional and intercity bus and rail public transportation services to enable trips for commuting and recreation, and assist rural residents to access services in larger communities. Policy 2.4: Encourage employers, educational institutions, and others to provide opportunities for employees' and clients' use of public transportation, carpool, vanpool, shuttles, and other shared rides. Goal 3 Policies - Select all that apply. * Policy 3.1: Enhance access to education and employment via public transportation. Policy 3.2: Promote and support use of public transportation for tourism and special events in Oregon. Policy 3.3: Promote the use of public transportation to foster greater community livability. Goal 4 Policies - Select all that apply. * Policy 4.1: Engage populations recognized as transportation disadvantaged in public transportation service decision making. Policy 4.2: Understand and communicate how disparities, barriers, and needs affect the ability of people to access and use public transportation, especially those who are transportation disadvantaged. Policy 4.3: Identify disparities, barriers, and needs that impact people's ability to access and use public transportation. Policy 4.4: Address the disparities, barriers, and needs that impact people's ability to access and use public transportation. Policy 4.5: Integrate equity criteria into funding decisions. Goal 5 Policies - Select all that apply. * Policy 5.1: Provide access to healthy lifestyle options by supporting the ability of people to reach goods and services such as groceries, recreation, health care, and social opportunities via public transportation. Policy 5.2: Integrate health considerations into public transportation planning and decision making at the local, regional, and state level. Policy 5.3: Connect public transportation riders to health and social services. Goal 6 Policies - Select all that apply. * Policy 6.1: Plan for, design, and locate transit stops and stations to support safe facilities, including providing safe street crossings. Policy 6.2: Provide for passenger and operator security on public transportation vehicles and at stops and stations through investments in facility design, amenities, appropriate security systems and personnel, and coordination with law enforcement staff. Policy 6.3: Enhance the safety of public transportation through personnel training and education programs. Policy 6.4: Promote public transportation as a safe travel option through public outreach campaigns and rider

education programs.

Policy 6.5: Incorporate innovations, such as new technologies and strategies, to increase public transportation safety and security.				
Policy 6.6: Integrate public transportation agencies and personnel into emergency response and recovery planning and training activities to support resilience during and after natural disasters and other emergencies.				
Goal 7 Policies - Select all that apply. *	•			
Policy 7.1: Support public transportation investments as a key approach to reducing greenhouse gas (GHG) emissions, as emphasized in state policy.				
_ ,	ero-emission vehicle technologies, includer fuel and propulsion technologies.	ling all electric, hybrid, biofuels,		
Policy 7.3: Identify and implemen	t sustainable transit system operations p	olicies and practices		
Goal 9 Policies - Select all that apply. *	+			
Policy 9.1: Invest strategically in and enhance public transportation	maintenance, planning, transit service, a n.	nd capital improvements to preserve		
	ments and partnerships among public agveness of public transportation services.	encies and private organizations to		
Policy 9.3: Pursue stable and cormaintain services and address ide	nsistent funding for public transportation of entified needs.	operations and capital investments that		
6.4 Project Summary				
Project Name Add Two (2) round-trips to Bend (via	Redmond)			
STIF Project Grand Total \$37,481.60				
FY 2019 STIF Project Total \$0.00	FY 2020 STIF Project Total \$0.00	FY 2021 STIF Project Total \$37,481.60		
FY 2019 percent of STIF Funds supporting student transportation	FY 2020 percent of STIF Funds supporting student transportation	FY 2021 percent of STIF Funds supporting student transportation 0.00%		
Project 5				
Public Transportation Service Provider	or Qualified Entity Name *			
Central Oregon Intergovernmental	Council			
Project Name *				
Marketing and Communications				

Project Description *		
Increase marketing, communication, and outreach of training, and administrative support.	services via map printing, way-	finding, social media, travel-
Limit 500 Characters		
Do you plan to expend funding in a future STIF Plan period *	d?	
Yes		
○ No		
Is this project part of your 100% list or 130% list? *	100% List Project Rank *	
100 % List	v 1	
Project budget share to improve, expand or maint	ain public transportation se	rvice
Improve or Expand Service *	Maintain Service	
100%	> 0%	
Local Plan from which this project is derived: *		Local Plan page number *
Central Oregon Human Service Transportation Coord	lination Plan	39
Multi-Phase Project		
Is your project part of a larger multi-phase project? *		
No	~	
6.1.1 Project Scope		
◯ Task 1		
Task Description		
Increase marketing, communication, and outrea travel-training, and administrative support.	ch of services via map printing,	way-finding, social media,
Limit 250 Characters		
Category *		
Operations 300-00 Operations		~

-	ify the mode that this t Fixed Route \(\) Dema	ask will support. and Response			
300.0	00 Operations Activity T	ype *			
\bigcirc (Operating Assistance 3	30.09			
Oper	rating Assistance Activit	y Detail *			
\bigcirc 3	30.09.01 Operating As	sistance			
O 4	14.26.14 Communicati	ons			
1	I1.7L.00 Mobility Mana	agement			
6.1.2	2 Expenditure Estimate	S			
Expe	nditures by Fund Sour	ce and Fiscal Year			
Ente	r estimates of all expend	itures for activities in this	task denoting both fund	source and fiscal year of e	expenditure.
	Fund Type *	2019	2020	2021	Total
×	STIF	\$0.00	\$10,489.95	\$10,489.95	\$20,979.90
×	Federal	\$0.00	\$0.00	\$0.00	\$0.00
8	Other State	\$0.00	\$0.00	\$0.00	\$0.00
*	Local	\$0.00	\$0.00	\$0.00	\$0.00
×	Other Funds	\$0.00	\$0.00	\$0.00	\$0.00
		\$0.00	\$10,489.95	\$10,489.95	\$20,979.90
	♣ Add Fund Source				
✓ E	By checking this box, I	confirm that this project	ct task is only funded b	by STIF.	
6.1.3	B Outcome Measures				
		udent transportation? *	•		
No)	·	•		
Opti	onal Outcome Measur	es			
×	Outcome Measure 1				
	Operations - Mobility	Management			

All Project Types		
Other Measure:		
Number of Units:		
Number of office.		
Add 0 1		
 Add Outcome Measure 		

6.2 Allocation of STIF funds by project

STIF Criteria

- 1. Increased frequency of bus service to areas with a high percentage of Low-Income Households.
- 2. Expansion of bus routes and bus services to serve areas with a high percentage of Low-Income Households.
- 3. Fund the implementation of programs to reduce fares for public transportation in communities with a high percentage of Low-Income Households.
- 4. Procurement of low or no emission buses for use in areas with 200,000 or more.
- 5. The improvement in the frequency and reliability of service between communities inside and outside of the Qualified Entity's service area.
- 6. Coordination between Public Transportation Service Providers to reduce fragmentation in the provision of transportation services.
- 7. Implementation of programs to provide student transit service for students in grades 9-12.

 FY 2019 STIF Total
 FY 2020 STIF Total
 FY 2021 STIF Total

 \$0.00
 \$10,489.95
 \$10,489.95

Fund Allocation (Must not exceed 100% per criterion per fiscal year)

If some criteria don't apply, fill in with zeros. Do not add or remove additional criterion.

	Criterion	FY 2019 *	FY 2020 *	FY 2021 *
8	Criterion 1	0.0%	0.0%	0.0%
8	Criterion 2	0.0%	0.0%	0.0%
1				

8	Criterion 3	0.0%	0.0%	0.0%
8	Criterion 4	0.0%	0.0%	0.0%
8	Criterion 5	0.0%	34.0%	34.0%
8	Criterion 6	0.0%	33.0%	33.0%
8	Criterion 7	0.0%	33.0%	33.0%
		0.0%	100.0%	100.0%

→ Add #

6.3 Oregon Public Transportation Plan Goals

Select at least one goal.

Sel	ect 1	the	OPTP	goals	that	appl	y to	your	STIF	Plan	Project :	s. *
-----	-------	-----	------	-------	------	------	------	------	------	------	------------------	------

Goal 1 Mobility: Public Transportation User Experience -- People of all ages, abilities, and income levels move reliably and conveniently between destinations using an affordable, well-coordinated public transportation system. People in Oregon routinely use public transportation to meet their daily needs. Goal 2: Accessibility and Connectivity -- Riders experience user-friendly and convenient public transportation connections to and between services and travel modes in urban, suburban, rural, regional, and interstate areas. Goal 3: Community Livability and Economic Vitality -- Public transportation promotes community livability and economic vitality by efficiently and effectively moving people of all ages to and from homes, jobs, businesses, schools and colleges, and other destinations in urban, suburban, and rural areas. Goal 4: Equity -- Public transportation provides affordable, safe, efficient, and equitable transportation to jobs, services, and key destinations, improving quality of life for all Oregonians. ✓ Goal 5: Health -- Public transportation fosters improved health of Oregonians by promoting clean air, enhancing connections between people, enabling access to services such as health care and goods such as groceries, and by giving people opportunities to integrate physical activity into everyday life through walking and bicycling to and from public transportation. Goal 6: Safety and Security -- Public transportation trips are safe; riders feel safe and secure during their travel. Public transportation contributes to the resilience of Oregon communities. Goal 7: Environmental Sustainability -- Public transportation contributes to a healthy environment and climate by moving more people with efficient, low-emission vehicles, reducing greenhouse gases and other pollutants. Goal 8: Land Use -- Public transportation is a tool that supports Oregon's state and local land use goals and policies. Agencies collaborate to ensure public transportation helps shape great Oregon communities providing efficient and effective travel options in urban, suburban, and rural areas. Goal 9: Funding and Strategic Investment -- Strategic investment in public transportation supports the overall

transportation system, the economy, and Oregonians' quality of life. Sustainable and reliable funding enables

public transportation services and infrastructure to meet public needs.

✓	Goal 10: Communication, Collaboration, and Coordination Public and private transportation providers and all levels of government within the state and across state boundaries work collaboratively and foster partnerships that make public transportation seamless regardless of jurisdiction.
Goa	al 2 Policies - Select all that apply. *
~	Policy 2.1: Enhance existing and identify new public transportation connections and services.
	Policy 2.2: Improve access to and ease of use for public transportation by connecting routes and services, including linking stops and stations to bicycle and pedestrian facilities.
✓	Policy 2.3: Provide coordinated, seamless regional and intercity bus and rail public transportation services to enable trips for commuting and recreation, and assist rural residents to access services in larger communities.
✓	Policy 2.4: Encourage employers, educational institutions, and others to provide opportunities for employees' and clients' use of public transportation, carpool, vanpool, shuttles, and other shared rides.
Goa	al 3 Policies - Select all that apply. *
✓	Policy 3.1: Enhance access to education and employment via public transportation.
~	Policy 3.2: Promote and support use of public transportation for tourism and special events in Oregon.
~	Policy 3.3: Promote the use of public transportation to foster greater community livability.
Goa	al 4 Policies - Select all that apply. *
✓	Policy 4.1: Engage populations recognized as transportation disadvantaged in public transportation service decision making.
✓	Policy 4.2: Understand and communicate how disparities, barriers, and needs affect the ability of people to access and use public transportation, especially those who are transportation disadvantaged.
✓	Policy 4.3: Identify disparities, barriers, and needs that impact people's ability to access and use public transportation.
✓	Policy 4.4: Address the disparities, barriers, and needs that impact people's ability to access and use public transportation.
	Policy 4.5: Integrate equity criteria into funding decisions.
Goa	al 5 Policies - Select all that apply. *
✓	Policy 5.1: Provide access to healthy lifestyle options by supporting the ability of people to reach goods and services such as groceries, recreation, health care, and social opportunities via public transportation.
	Policy 5.2: Integrate health considerations into public transportation planning and decision making at the local, regional, and state level.
	Policy 5.3: Connect public transportation riders to health and social services.
Goa	al 10 Policies - Select all that apply. *
_	Policy 10.1: Coordinate communication and marketing to promote knowledge and understanding of available public transportation services.
✓	Policy 10.2: Collaborate and share costs for resources, supplies, and services that can be used by multiple agencies.
✓	Policy 10.3: Identify and advance opportunities to share data resources and collection methods.

Policy 10.4: Collaborate with various agencies, jurisdictions, and transportation providers in support of effective public transportation that is reliable and easy to use and helps meet state, regional, and community goals.						
is integrated as a component of the	encies, jurisdictions, and providers to e e broader multimodal transportation sys build upon efforts to coordinate public t	tem in Oregon. Provide leadership for				
6.4 Project Summary						
Project Name Marketing and Communications						
STIF Project Grand Total \$20,979.90						
FY 2019 STIF Project Total \$0.00	FY 2020 STIF Project Total \$10,489.95	FY 2021 STIF Project Total \$10,489.95				
FY 2019 percent of STIF Funds supporting student transportation	FY 2020 percent of STIF Funds supporting student transportation 33.00%	FY 2021 percent of STIF Funds supporting student transportation 33.00%				
Project 6						
Public Transportation Service Provider o	r Qualified Entity Name *					
Central Oregon Intergovernmental C	ouncil					
Project Name *						
Small City Local Service Enhancement	ents and Match					
Limit 50 characters						
Project Description *						
Small City Local Service Enhancements and Match Requirements for added stops and circulator service in the City of Prineville.						
Limit 500 Characters						
Do you plan to expend funding in a futu	re STIF Plan period?					
Yes						
○ No						
	1000/ 11-10 4	Paul #				

100 %	List	~	7		
Project l	oudget share to improve, expand or mai	ntain	oublic transportation s	ervice	:
Improve	or Expand Service *		Maintain Service		
100%		•	0%		
Local Plar	n from which this project is derived: *				Local Plan page number *
2013 R	tegional Transit Master Plan				39
Multi-Ph	nase Project				
ls your pr	roject part of a larger multi-phase project? *				
No		•			
6.1.1 Pro	oject Scope				
Tas	k 1				
Tasl	k Description				
	mall City Local Service Enhancements and Nrineville.	Match F	Requirements for added s	stops a	and circulator service in
Lim	it 250 Characters				
Cat	egory *				
0	perations 300-00 Operations				•
Spe	cify the mode that this task will support.				
\bigcirc	Fixed Route O Demand Response				
300	.00 Operations Activity Type *				
\bigcirc	Operating Assistance 30.09				
Оре	erating Assistance Activity Detail *				
\bigcirc	30.09.01 Operating Assistance				
\bigcirc	44.26.14 Communications				
\bigcirc	11.7L.00 Mobility Management				
6.1.	.2 Expenditure Estimates				

Expenditures by Fund Source and Fiscal Year

Enter estimates of all expenditures for activities in this task denoting both fund source and fiscal year of expenditure.

	Fund Type *	2019	2020	2021	Total
8	STIF	\$0.00	\$0.00	\$205,000.00	\$205,000.00
×	Federal	\$0.00	\$0.00	\$0.00	\$0.00
×	Other State	\$0.00	\$0.00	\$0.00	\$0.00
*	Local	\$0.00	\$0.00	\$0.00	\$0.00
×	Other Funds	\$0.00	\$0.00	\$0.00	\$0.00
		\$0.00	\$0.00	\$205,000.00	\$205,000.00
	♣ Add Fund Source				

By checking this box, I confirm that this project task is only funded by STIF.

6.1.3 Outcome Measures

Other Measure:

Minimum required measures for operations tasks

Revenue Miles *	Revenue Hours *	Rides *
28,995	1,933.00	6,765
Number of people with acco	ess to transit (within ½ mile of transit sto	op for fixed route) *
9,346		
Number of Low-Income Ho	useholds with access to transit (within ½	mile of transit stop for fixed route) *
5,327		
1 Is this project supporting st	os with other transit providers (reducing f	ragmentation in transit services) *
No	~	
Optional Outcome Measur	es	
② Outcome Measure 1		
All Project Types		

Number of Units:			
→ Add Outcome Measure			
Task 2			
Task Description			
Construct three (3) new bus stops with shelters, pac	ds, and signa	ge.	
Limit 250 Characters			
Category *			
Capital 113-00 Bus Stations / Stops / Terminals			
442 00 Dec Cartiere / Chara / Terraticals Activity Torra			
113-00 Bus Stations / Stops / Terminals Activity Type * Engineering & Design 11.31			
Acquisition 11.32			
Construction of Bus Stations/Terminal 11.33			
Rehab / Renovation Bus Stations 11.34			
Lease Bus Stations/Terminals 11.35			
Construction of Bus Stations/Terminal 11.33 Activity Det	ail *		
11.33.01 Terminal, Bus		02 Bus Station	
11.33.03 Terminal, Intermodal (Transit)	<u> </u>)4 Bus Park & Ride Lo	t
11.33.06 Stationary Fare Collection Equipment	<u> </u>	07 Surveillance / Secu	rity Equipment
11.33.08 Furniture / Graphics	<u> </u>	9 Bus Route Signing	
11.33.10 Bus Passenger Shelters	<u> </u>	11 Terminal, intermoda	l (Intercity bus)
11.33.20 Miscellaneous Bus Station Equipment			
113-00 Bus Stations / Stops / Terminals			
Stations/Terminals/Equipment Information			
Description *	Quantity *	Unit Cost *	Total Co
2 now hug ston			

locations/signage/pads/shelters	3	\$15,000.00	
			\$45,000.00

\$45,000.00



6.1.2 Expenditure Estimates

Expenditures by Fund Source and Fiscal Year

Enter estimates of all expenditures for activities in this task denoting both fund source and fiscal year of expenditure.

	Fund Type *	2019	2020	2021	Total
×	STIF	\$0.00	\$0.00	\$45,000.00	\$45,000.00
×	Federal	\$0.00	\$0.00	\$0.00	\$0.00
×	Other State	\$0.00	\$0.00	\$0.00	\$0.00
×	Local	\$0.00	\$0.00	\$0.00	\$0.00
×	Other Funds	\$0.00	\$0.00	\$0.00	\$0.00
		\$0.00	\$0.00	\$45,000.00	\$45,000.00



 $\ensuremath{\checkmark}$ By checking this box, I confirm that this project task is only funded by STIF.

6.1.3 Outcome Measures

Optional Outcome Measures

×	Outcome Measure 1	
	All Project Types	
	Other Measure:	
	Number of Units:	

♣ Add Task

6.2 Allocation of STIF funds by project

STIF Criteria

- 1. Increased frequency of bus service to areas with a high percentage of Low-Income Households.
- 2. Expansion of bus routes and bus services to serve areas with a high percentage of Low-Income Households.
- 3. Fund the implementation of programs to reduce fares for public transportation in communities with a high percentage of Low-Income Households.
- 4. Procurement of low or no emission buses for use in areas with 200,000 or more.
- 5. The improvement in the frequency and reliability of service between communities inside and outside of the Qualified Entity's service area.
- 6. Coordination between Public Transportation Service Providers to reduce fragmentation in the provision of transportation services.
- 7. Implementation of programs to provide student transit service for students in grades 9-12.

 FY 2019 STIF Total
 FY 2020 STIF Total
 FY 2021 STIF Total

 \$0.00
 \$0.00
 \$250,000.00

Fund Allocation (Must not exceed 100% per criterion per fiscal year)

If some criteria don't apply, fill in with zeros. Do not add or remove additional criterion.

	Criterion	FY 2019 *	FY 2020 *	FY 2021 *
8	Criterion 1	0.0%	0.0%	40.0%
8	Criterion 2	0.0%	0.0%	50.0%
8	Criterion 3	0.0%	0.0%	0.0%
×	Criterion 4	0.0%	0.0%	0.0%
×	Criterion 5	0.0%	0.0%	0.0%
8	Criterion 6	0.0%	0.0%	0.0%
8	Criterion 7	0.0%	0.0%	10.0%
		0.0%	0.0%	100.0%

6.3 Oregon Public Transportation Plan Goals

Select at least one goal.

Select the OPTP goals that apply to your STIF Plan Projects. *

✓ Goal 1 Mobility: Public Transportation User Experience -- People of all ages, abilities, and income levels move reliably and conveniently between destinations using an affordable, well-coordinated public transportation system. People in Oregon routinely use public transportation to meet their daily needs. Goal 2: Accessibility and Connectivity -- Riders experience user-friendly and convenient public transportation connections to and between services and travel modes in urban, suburban, rural, regional, and interstate areas. Goal 3: Community Livability and Economic Vitality -- Public transportation promotes community livability and economic vitality by efficiently and effectively moving people of all ages to and from homes, jobs, businesses, schools and colleges, and other destinations in urban, suburban, and rural areas. Goal 4: Equity -- Public transportation provides affordable, safe, efficient, and equitable transportation to jobs, services, and key destinations, improving quality of life for all Oregonians. ✓ Goal 5: Health -- Public transportation fosters improved health of Oregonians by promoting clean air, enhancing connections between people, enabling access to services such as health care and goods such as groceries, and by giving people opportunities to integrate physical activity into everyday life through walking and bicycling to and from public transportation. Goal 6: Safety and Security -- Public transportation trips are safe; riders feel safe and secure during their travel. Public transportation contributes to the resilience of Oregon communities. Goal 7: Environmental Sustainability -- Public transportation contributes to a healthy environment and climate by moving more people with efficient, low-emission vehicles, reducing greenhouse gases and other pollutants. Goal 8: Land Use -- Public transportation is a tool that supports Oregon's state and local land use goals and policies. Agencies collaborate to ensure public transportation helps shape great Oregon communities providing efficient and effective travel options in urban, suburban, and rural areas. Goal 9: Funding and Strategic Investment -- Strategic investment in public transportation supports the overall transportation system, the economy, and Oregonians' quality of life. Sustainable and reliable funding enables public transportation services and infrastructure to meet public needs. ✓ Goal 10: Communication, Collaboration, and Coordination -- Public and private transportation providers and all levels of government within the state and across state boundaries work collaboratively and foster partnerships that make public transportation seamless regardless of jurisdiction.

Goal 1 Policies - Select all that apply. *

- Policy 1.1: Provide consistent and reliable public transportation services that people can count on to meet their travel needs.
- Policy 1.2: Provide customers access to clear, accurate information about public transportation services through multiple sources and media.
- Policy 1.3: Enact fare policies that reflect the needs of the community served; ensure that public transportation fares are understandable and easy to pay.
- Policy 1.4: Coordinate and enhance mobility management services and strategies to better coordinate services to enable riders and potential riders to use public transportation.

Policy 1.5: Advance efficient mobility and reduce traffic congestion by enabling and promoting reliable, efficient service on corridors identified as public transportation priority corridors.
Policy 1.6: Work proactively with state and local planning bodies to support local and regional public transportation plans and goals throughout the state.
Goal 2 Policies - Select all that apply. *
Policy 2.1: Enhance existing and identify new public transportation connections and services.
✓ Policy 2.2: Improve access to and ease of use for public transportation by connecting routes and services, including linking stops and stations to bicycle and pedestrian facilities.
Policy 2.3: Provide coordinated, seamless regional and intercity bus and rail public transportation services to enable trips for commuting and recreation, and assist rural residents to access services in larger communities.
Policy 2.4: Encourage employers, educational institutions, and others to provide opportunities for employees' an clients' use of public transportation, carpool, vanpool, shuttles, and other shared rides.
Goal 3 Policies - Select all that apply. *
Policy 3.1: Enhance access to education and employment via public transportation.
Policy 3.2: Promote and support use of public transportation for tourism and special events in Oregon.
Policy 3.3: Promote the use of public transportation to foster greater community livability.
Goal 4 Policies - Select all that apply. *
Policy 4.1: Engage populations recognized as transportation disadvantaged in public transportation service decision making.
Policy 4.2: Understand and communicate how disparities, barriers, and needs affect the ability of people to access and use public transportation, especially those who are transportation disadvantaged.
Policy 4.3: Identify disparities, barriers, and needs that impact people's ability to access and use public transportation.
Policy 4.4: Address the disparities, barriers, and needs that impact people's ability to access and use public transportation.
Policy 4.5: Integrate equity criteria into funding decisions.
Goal 5 Policies - Select all that apply. *
Policy 5.1: Provide access to healthy lifestyle options by supporting the ability of people to reach goods and services such as groceries, recreation, health care, and social opportunities via public transportation.
Policy 5.2: Integrate health considerations into public transportation planning and decision making at the local, regional, and state level.
Policy 5.3: Connect public transportation riders to health and social services.
Goal 6 Policies - Select all that apply. *

Policy 6.1: Plan for, design, and locate transit stops and stations to support safe facilities, including providing safe street crossings.

	nsportation through personnel train			
Policy 6.3: Enhance the safety of public tra		ning and education programs.		
Policy 6.4: Promote public transportation a education programs.				
Policy 6.5: Incorporate innovations, such a safety and security.	s new technologies and strategies,	to increase public transportation		
Policy 6.6: Integrate public transportation a planning and training activities to support r	•	• •		
Goal 7 Policies - Select all that apply. *				
Policy 7.1: Support public transportation in emissions, as emphasized in state policy.	vestments as a key approach to red	ducing greenhouse gas (GHG)		
Policy 7.2: Transition to low- or zero-emiss compressed natural gas, and other fuel an	•	all electric, hybrid, biofuels,		
Policy 7.3: Identify and implement sustaina	ble transit system operations polici	ies and practices		
Goal 10 Policies - Select all that apply. *				
✓ Policy 10.1: Coordinate communication an public transportation services.	d marketing to promote knowledge	and understanding of available		
Policy 10.2: Collaborate and share costs for agencies.	or resources, supplies, and services	s that can be used by multiple		
Policy 10.3: Identify and advance opportur	ities to share data resources and c	ollection methods.		
✓ Policy 10.4: Collaborate with various agen public transportation that is reliable and ea	•	•		
✓ Policy 10.5: Collaborate among agencies, is integrated as a component of the broade public transportation activities and build up statewide services.	r multimodal transportation system	in Oregon. Provide leadership for		
6.4 Project Summary				
Project Name Small City Local Service Enhancements and N	1atch			
STIF Project Grand Total \$250,000.00				
FY 2019 STIF Project Total FY 20 \$0.00 \$0.00	•	FY 2021 STIF Project Total \$250,000.00		

FY 2019 percent of STIF Funds
supporting student transportation

FY 2020 percent of STIF Funds
FY 2021 percent of STIF Funds
supporting student transportation

supporting student transportation

🕴 Project 7 Public Transportation Service Provider or Qualified Entity Name * Central Oregon Intergovernmental Council Project Name * STIF Administrative Support Limit 50 characters Project Description * This project allows for the payment of administrative support for the intergovernmental agreement between Crook County and Central Oregon Intergovernmental Council for the Statewide Transportation Improvement Funds process. Limit 500 Characters Do you plan to expend funding in a future STIF Plan period? Yes () No Is this project part of your 100% list or 130% list? * 100% List Project Rank * 2 100 % List Project budget share to improve, expand or maintain public transportation service Improve or Expand Service * **Maintain Service** 0% 100% Local Plan from which this project is derived: * Local Plan page number * Central Oregon Coordinated Human Services Transportation Plan 37

Multi-Phase Project

Is your project part of a larger multi-phase project? *



6.1.1 Project Scope



Task Description

This project allows for the payment of administrative support for the intergovernmental agreement between Crook County and Central Oregon Intergovernmental Council for the Statewide Transportation Improvement Funds process.

Limit 250 Characters

Category *

Administration 620-00 Project Administration



620-00 Project Administration *

Project Administration 11.79

Project Administration Activity Detail *

11.79.00 Project Administration

6.1.2 Expenditure Estimates

Expenditures by Fund Source and Fiscal Year

Enter estimates of all expenditures for activities in this task denoting both fund source and fiscal year of expenditure.

	Fund Type *	2019	2020	2021	Total
8	STIF	\$2,705.00	\$2,705.00	\$2,705.00	\$8,115.00
(X)	Federal	\$0.00	\$0.00	\$0.00	\$0.00
8	Other State	\$0.00	\$0.00	\$0.00	\$0.00
(X)	Local	\$0.00	\$0.00	\$0.00	\$0.00
*	Other Funds	\$0.00	\$0.00	\$0.00	\$0.00
		\$2,705.00	\$2,705.00	\$2,705.00	\$8,115.00

♣ Add Fund Source

☑ By checking this box, I confirm that this project task is only funded by STIF.

6.1.3 Outcome Measures

Optional Outcome Measures

Outcome Measure 1

Number of U	Inits:		
+ Add Outcome N	Measure		

6.2 Allocation of STIF funds by project

STIF Criteria

- 1. Increased frequency of bus service to areas with a high percentage of Low-Income Households.
- 2. Expansion of bus routes and bus services to serve areas with a high percentage of Low-Income Households.
- 3. Fund the implementation of programs to reduce fares for public transportation in communities with a high percentage of Low-Income Households.
- 4. Procurement of low or no emission buses for use in areas with 200,000 or more.
- 5. The improvement in the frequency and reliability of service between communities inside and outside of the Qualified Entity's service area.
- 6. Coordination between Public Transportation Service Providers to reduce fragmentation in the provision of transportation services.
- 7. Implementation of programs to provide student transit service for students in grades 9-12.

FY 2019 STIF Total FY 2020 STIF Total FY 2021 STIF Total \$2,705.00 \$2,705.00 \$2,705.00

Fund Allocation (Must not exceed 100% per criterion per fiscal year)

If some criteria don't apply, fill in with zeros. Do not add or remove additional criterion.

	Criterion	FY 2019 *	FY 2020 *	FY 2021 *
*	Criterion 1	0.0%	0.0%	0.0%
8	Criterion 2	0.0%	0.0%	0.0%
8	Criterion 3	30.0%	30.0%	30.0%
8	Criterion 4	0.0%	0.0%	0.0%

8	-Criterion 5	40.0%	40.0%	40.0%
8	Criterion 6	10.0%	10.0%	10.0%
8	Criterion 7	20.0%	20.0%	20.0%
		100.0%	100.0%	100.0%

♣ Add #

6.3 Oregon Public Transportation Plan Goals

Select at least one goal.

Sel	ect the OPTP goals that apply to your STIF Plan Projects. *
	Goal 1 Mobility: Public Transportation User Experience People of all ages, abilities, and income levels move reliably and conveniently between destinations using an affordable, well-coordinated public transportation system. People in Oregon routinely use public transportation to meet their daily needs.
✓	Goal 2: Accessibility and Connectivity Riders experience user-friendly and convenient public transportation connections to and between services and travel modes in urban, suburban, rural, regional, and interstate areas.
	Goal 3: Community Livability and Economic Vitality Public transportation promotes community livability and economic vitality by efficiently and effectively moving people of all ages to and from homes, jobs, businesses, schools and colleges, and other destinations in urban, suburban, and rural areas.
	Goal 4: Equity Public transportation provides affordable, safe, efficient, and equitable transportation to jobs, services, and key destinations, improving quality of life for all Oregonians.
	Goal 5: Health Public transportation fosters improved health of Oregonians by promoting clean air, enhancing connections between people, enabling access to services such as health care and goods such as groceries, and by giving people opportunities to integrate physical activity into everyday life through walking and bicycling to and from public transportation.
	Goal 6: Safety and Security Public transportation trips are safe; riders feel safe and secure during their travel. Public transportation contributes to the resilience of Oregon communities.
	Goal 7: Environmental Sustainability Public transportation contributes to a healthy environment and climate by moving more people with efficient, low-emission vehicles, reducing greenhouse gases and other pollutants.
	Goal 8: Land Use Public transportation is a tool that supports Oregon's state and local land use goals and policies. Agencies collaborate to ensure public transportation helps shape great Oregon communities providing efficient and effective travel options in urban, suburban, and rural areas.
	Goal 9: Funding and Strategic Investment Strategic investment in public transportation supports the overall transportation system, the economy, and Oregonians' quality of life. Sustainable and reliable funding enables public transportation services and infrastructure to meet public needs.
	Goal 10: Communication, Collaboration, and Coordination Public and private transportation providers and all levels of government within the state and across state boundaries work collaboratively and foster partnerships that make public transportation seamless regardless of jurisdiction.

Goal 2 Policies - Select all that apply. *

✓ Policy 2.1: Enhance existing and identify new public transportation connections and services.

		ease of use for public transportation by to bicycle and pedestrian facilities.	connecting routes and services,
		eamless regional and intercity bus and r creation, and assist rural residents to ac	· ·
		educational institutions, and others to p n, carpool, vanpool, shuttles, and other s	provide opportunities for employees' and shared rides.
	6.4 Project Summary		
	Project Name STIF Administrative Support		
	STIF Project Grand Total \$8,115.00		
	FY 2019 STIF Project Total \$2,705.00	FY 2020 STIF Project Total \$2,705.00	FY 2021 STIF Project Total \$2,705.00
	FY 2019 percent of STIF Funds supporting student transportation 20.00%	FY 2020 percent of STIF Funds supporting student transportation 20.00%	FY 2021 percent of STIF Funds supporting student transportation 20.00%
3	Project 8		
	Public Transportation Service Provider o	r Qualified Entity Name *	
	Central Oregon Intergovernmental C	Council	
	Project Name *		
	Additional Local Service Enhancement	ents	
	Limit 50 characters		
	Project Description *		
	In building off of Project 6, this would	d increase service hours from 7 hours p	er weekday to 10 hours per weekday.
	Limit 500 Characters		//
	Do you plan to expend funding in a futu	re STIF Plan period?	
	○ Yes		
	○ No		
	Is this project part of your 100% list or 1	130% list? * 130% List Project	: Rank *

130 % List	~	1	
Project budget share to improve, expand o	r maintain p	oublic transportation	service
Improve or Expand Service *		Maintain Service	
100%	•	0%	
Local Plan from which this project is derived: *			Local Plan page number *
2013 Regional Transit Master Plan			39
Multi-Phase Project			
Is your project part of a larger multi-phase projec	:t? *		
No	•		
6.1.1 Project Scope			
⊗ Task 1			
Task Description			
In building off of Project 6, this would inc weekday.	crease service	e hours from 7 hours p	er weekday to 10 hours per
Limit 250 Characters			
Category *			
Operations 300-00 Operations			~
Specify the mode that this task will support	t .		
○ Fixed Route ○ Demand Response			
300.00 Operations Activity Type *			
Operating Assistance 30.09			
Operating Assistance Activity Detail *			
○ 30.09.01 Operating Assistance			
44.26.14 Communications			
11.7L.00 Mobility Management			

6.1.2 Expenditure Estimates

Expenditures by Fund Source and Fiscal Year

Enter estimates of all expenditures for activities in this task denoting both fund source and fiscal year of expenditure.

	Fund Type *	2019	2020	2021	Total
×	STIF	\$0.00	\$0.00	\$82,680.00	\$82,680.00
×	Federal	\$0.00	\$0.00	\$0.00	\$0.00
×	Other State	\$0.00	\$0.00	\$0.00	\$0.00
×	Local	\$0.00	\$0.00	\$0.00	\$0.00
×	Other Funds	\$0.00	\$0.00	\$0.00	\$0.00
		\$0.00	\$0.00	\$82,680.00	\$82,680.00
	♣ Add Fund Source				

6.1.3 Outcome Measures

Other Measure:

Minimum required measures for operations tasks

Revenue Miles *	Revenue Hours *	Rides *
11,700	780.00	2,730
Number of people with acce	ss to transit (within ½ mile of transit sto	p for fixed route) *
9,346		
Number of Low-Income Hou	seholds with access to transit (within ½	mile of transit stop for fixed route) *
5,327		
Number of new shared sten	s with athor transit providers (reducing f	ragmantation in transit comicae) *
Number of new shared stop O Is this project supporting stu	s with other transit providers (reducing f	ragmentation in transit services) *
0		ragmentation in transit services) *
O Is this project supporting stu	udent transportation? *	ragmentation in transit services) *
O Is this project supporting stu	udent transportation? *	ragmentation in transit services) *



♣ Add Task

6.2 Allocation of STIF funds by project

STIF Criteria

- 1. Increased frequency of bus service to areas with a high percentage of Low-Income Households.
- 2. Expansion of bus routes and bus services to serve areas with a high percentage of Low-Income Households.
- 3. Fund the implementation of programs to reduce fares for public transportation in communities with a high percentage of Low-Income Households.
- 4. Procurement of low or no emission buses for use in areas with 200,000 or more.
- 5. The improvement in the frequency and reliability of service between communities inside and outside of the Qualified Entity's service area.
- 6. Coordination between Public Transportation Service Providers to reduce fragmentation in the provision of transportation services.
- 7. Implementation of programs to provide student transit service for students in grades 9-12.

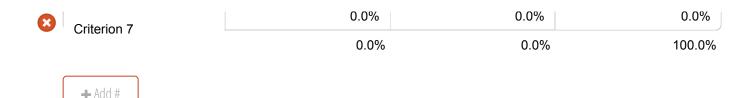
 FY 2019 STIF Total
 FY 2020 STIF Total
 FY 2021 STIF Total

 \$0.00
 \$0.00
 \$82,680.00

Fund Allocation (Must not exceed 100% per criterion per fiscal year)

If some criteria don't apply, fill in with zeros. Do not add or remove additional criterion.

	Criterion	FY 2019 *	FY 2020 *	FY 2021 *
×	Criterion 1	0.0%	0.0%	50.0%
*	Criterion 2	0.0%	0.0%	50.0%
×	Criterion 3	0.0%	0.0%	0.0%
×	Criterion 4	0.0%	0.0%	0.0%
×	Criterion 5	0.0%	0.0%	0.0%
*	Criterion 6	0.0%	0.0%	0.0%
		2.22		



6.3 Oregon Public Transportation Plan Goals

Select at least one goal.

Select the OPTP goals that apply to your STIF Plan Projects. *

- ✓ Goal 1 Mobility: Public Transportation User Experience -- People of all ages, abilities, and income levels move reliably and conveniently between destinations using an affordable, well-coordinated public transportation system. People in Oregon routinely use public transportation to meet their daily needs.
- Goal 2: Accessibility and Connectivity -- Riders experience user-friendly and convenient public transportation connections to and between services and travel modes in urban, suburban, rural, regional, and interstate areas.
- Goal 3: Community Livability and Economic Vitality -- Public transportation promotes community livability and economic vitality by efficiently and effectively moving people of all ages to and from homes, jobs, businesses, schools and colleges, and other destinations in urban, suburban, and rural areas.
- Goal 4: Equity -- Public transportation provides affordable, safe, efficient, and equitable transportation to jobs, services, and key destinations, improving quality of life for all Oregonians.
- Goal 5: Health -- Public transportation fosters improved health of Oregonians by promoting clean air, enhancing connections between people, enabling access to services such as health care and goods such as groceries, and by giving people opportunities to integrate physical activity into everyday life through walking and bicycling to and from public transportation.
- Goal 6: Safety and Security -- Public transportation trips are safe; riders feel safe and secure during their travel. Public transportation contributes to the resilience of Oregon communities.
- Goal 7: Environmental Sustainability -- Public transportation contributes to a healthy environment and climate by moving more people with efficient, low-emission vehicles, reducing greenhouse gases and other pollutants.
- Goal 8: Land Use -- Public transportation is a tool that supports Oregon's state and local land use goals and policies. Agencies collaborate to ensure public transportation helps shape great Oregon communities providing efficient and effective travel options in urban, suburban, and rural areas.
- ✓ Goal 9: Funding and Strategic Investment -- Strategic investment in public transportation supports the overall transportation system, the economy, and Oregonians' quality of life. Sustainable and reliable funding enables public transportation services and infrastructure to meet public needs.
- Goal 10: Communication, Collaboration, and Coordination -- Public and private transportation providers and all levels of government within the state and across state boundaries work collaboratively and foster partnerships that make public transportation seamless regardless of jurisdiction.

Goal 1 Policies - Select all that apply. *

- Policy 1.1: Provide consistent and reliable public transportation services that people can count on to meet their travel needs.
- Policy 1.2: Provide customers access to clear, accurate information about public transportation services through multiple sources and media.

Policy 1.3: Enact fare policies that reflect the needs of the community served; ensure that public transportation fares are understandable and easy to pay.
Policy 1.4: Coordinate and enhance mobility management services and strategies to better coordinate services to enable riders and potential riders to use public transportation.
 Policy 1.5: Advance efficient mobility and reduce traffic congestion by enabling and promoting reliable, efficient service on corridors identified as public transportation priority corridors.
Policy 1.6: Work proactively with state and local planning bodies to support local and regional public transportation plans and goals throughout the state.
Goal 2 Policies - Select all that apply. *
✓ Policy 2.1: Enhance existing and identify new public transportation connections and services.
Policy 2.2: Improve access to and ease of use for public transportation by connecting routes and services, including linking stops and stations to bicycle and pedestrian facilities.
Policy 2.3: Provide coordinated, seamless regional and intercity bus and rail public transportation services to enable trips for commuting and recreation, and assist rural residents to access services in larger communities.
Policy 2.4: Encourage employers, educational institutions, and others to provide opportunities for employees' and clients' use of public transportation, carpool, vanpool, shuttles, and other shared rides.
Goal 3 Policies - Select all that apply. *
Policy 3.1: Enhance access to education and employment via public transportation.
Policy 3.2: Promote and support use of public transportation for tourism and special events in Oregon.
Policy 3.3: Promote the use of public transportation to foster greater community livability.
Goal 4 Policies - Select all that apply. *
Policy 4.1: Engage populations recognized as transportation disadvantaged in public transportation service decision making.
Policy 4.2: Understand and communicate how disparities, barriers, and needs affect the ability of people to access and use public transportation, especially those who are transportation disadvantaged.
Policy 4.3: Identify disparities, barriers, and needs that impact people's ability to access and use public transportation.
Policy 4.4: Address the disparities, barriers, and needs that impact people's ability to access and use public transportation.
Policy 4.5: Integrate equity criteria into funding decisions.
Goal 5 Policies - Select all that apply. *
Policy 5.1: Provide access to healthy lifestyle options by supporting the ability of people to reach goods and services such as groceries, recreation, health care, and social opportunities via public transportation.
 Policy 5.2: Integrate health considerations into public transportation planning and decision making at the local, regional, and state level.
Policy 5.3: Connect public transportation riders to health and social services.

	2019 percent of STIF Funds FY 2020 percent of STIF Funds FY 2021 percent of STIF Funds supporting student transportation supporting student transportation				
FY 3	1019 STIF Project Total FY 2020 STIF Project Total FY 2021 STIF Project Total \$0.00 \$82,680.00				
\$82	Project Grand Total ,680.00				
Ad	litional Local Service Enhancements				
	ect Name				
6.4	Project Summary				
✓	Policy 9.3: Pursue stable and consistent funding for public transportation operations and capital investments that maintain services and address identified needs.				
✓	Policy 9.2: Foster creative investments and partnerships among public agencies and private organizations to improve the efficiency and effectiveness of public transportation services.				
✓	Policy 9.1: Invest strategically in maintenance, planning, transit service, and capital improvements to preserve and enhance public transportation.				
Goa	l 9 Policies - Select all that apply. *				
✓	Policy 7.3: Identify and implement sustainable transit system operations policies and practices				
	Policy 7.2: Transition to low- or zero-emission vehicle technologies, including all electric, hybrid, biofuels, compressed natural gas, and other fuel and propulsion technologies.				
	Policy 7.1: Support public transportation investments as a key approach to reducing greenhouse gas (GHG) emissions, as emphasized in state policy.				
Goa	I 7 Policies - Select all that apply. *				
	Policy 6.6: Integrate public transportation agencies and personnel into emergency response and recovery planning and training activities to support resilience during and after natural disasters and other emergencies.				
	Policy 6.5: Incorporate innovations, such as new technologies and strategies, to increase public transportation safety and security.				
•	education programs.				
	Policy 6.3: Enhance the safety of public transportation through personnel training and education programs. Policy 6.4: Promote public transportation as a safe travel option through public outreach campaigns and rider				
	stations through investments in facility design, amenities, appropriate security systems and personnel, and coordination with law enforcement staff.				
	Policy 6.1: Plan for, design, and locate transit stops and stations to support safe facilities, including providing saf street crossings. Policy 6.2: Provide for passenger and operator security on public transportation vehicles and at stops and stations through investments in facility design, amenities, appropriate security systems and personnel, and				

0.00%



7. STIF Plan Summary

STIF Plan Total Amount Carried Forward

\$572,531.71 \$0.00

FY 2019 Total STIF Funds FY 2020 Total STIF Funds FY 2021 Total STIF Funds

\$2,705.00 \$142,741.62 \$427,085.09

FY 2019 Student STIF Funds FY 2020 Student STIF Funds FY 2021 Student STIF Funds

\$32,750.84 \$541.00 \$7,606.68

FY 2019 Percent of STIF Funds supporting

student transportation

20.00%

FY 2020 Percent of STIF Funds supporting student transportation

5.33% 7.67%

FY 2021 Percent of STIF Funds supporting student transportation

Effective Date

This STIF Plan shall become effective as of the date it is approved by the Oregon Transportation Commission and it shall terminate as of the end date specified in Section 5 of the approved STIF Plan.

Signature

This STIF Plan serves as a legally binding agreement between the Qualified Entity and the State of Oregon, acting by and through its Department of Transportation.

Download the signature page here STIF Plan signature page.



or drag files here.



Signature page.pdf 71.09 KB





Limit 100 MB

Save